

### **Vision Back-lit Knit**

Vision Back-lit Knit is a woven fabric ideal for use with retail applications. Vision Back-lit Knit is designed and coated to hold a high resolution and wide color gamut. The structured print surface allows for rich and uniform saturation resulting in vivid backlit graphics on a wide range of platforms (direct disperse, Latex, transfer and UV). Vision Back-lit Knit is fire resistant and available up to 126" wide.



	Back-lit Graphics	Banner indoor	Banner Outdoor	Displays	Flags	Theatrical	Tradeshows
Vision Back-lit Knit – 8oz	•	•		•			٠

CHARACTERISTICS	Test Method	METRIC	ENGLISH			
Support Cloth	<b>DIN ISO 2076</b>	100% PES	100% Polyester			
Yard dtex	N/A	150 D x 150 D				
Total Weight	DIN EN ISO 2286-2	270 gm/m² +/1 5%	7.96 oz/yd² +/- 5%			
Finish	Semi-Dull (Matte)					
Flame Resistance	NFPA 701, B1, CSFM					
Heat Setting Temperature	N/A	200-230 °C				

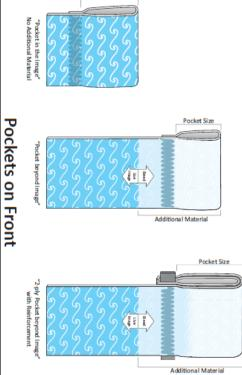
All statements, technical information and recommendations about Vision Graphics substrates are based upon tests believed to be reliable but do not constitute a guarantee or warranty. All Vision Graphics products are sold with the understanding that the purchaser has independently assumed responsibility in determining the suitability of such product for its purposes. +1/-2 variance is allowed on all specs.

It is the responsibility of purchasers to independently verify, prior to use, the suitability of the products for their specific applications and print methods. SBR/Vision Graphics cannot be held liable for any misuse, damage or losses as specified in its product warranty. Subject to change without notice.



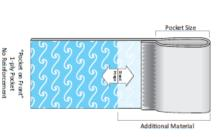
## Pockets on Back

Finishing Type 05 (and the previous type 04). Standard banner pocketing. Can be welded or sewn. The outside edge of the pocket can be aligned to the Live Area or Additional Material can be included. Options include single or double pockets and/or reinforcement



Pocket Size

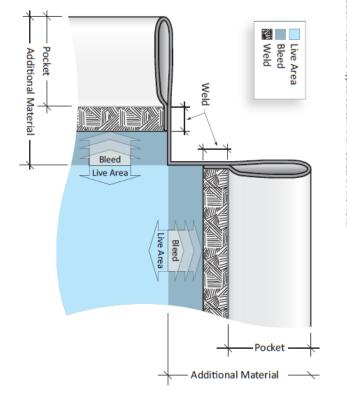
double pockets and/or reinforcement. This type is most economical but limits the amount of bleed. Finishing type 06. Standard billboard finishing. Can be welded or sewn. Options include single or



# Frontlit Bulletin Nomenclature & Measuring Guide

with everyone from artist to installer is simplified when everyone is speaking the same language. The terms and measurements required to accurately produce a Frontlit sign can be confusing. Communicating

Shown below in detail is a typical Bulletin with Pockets on the Front



## Terms to Understand

Live Area: Additional Material: Any additional material added between the Live Area and the Finished Edge. Image that is printed beyond the Live Area to cover the edges of the structure or "just in The area visible from the front after installation.

Bleed:

- Safety Margin: An arbitrary distance from the Live Area inward to prevent critical copy/artwork from being case" the structure measurements are slightly off or the image is not installed perfectly.
- too close to the edge.